

DELAWARE RIVER
PORTS: AN OVERVIEW

AAPA PORT SECURITY SEMINAR & EXPO July 25, 2019



DENNIS ROCHFORD, PRESIDENT MARITIME EXCHANGE FOR THE DELAWARE RIVER AND BAY

MARITIME EXCHANGE



THE MARITIME EXCHANGE

A diverse membership

- Nearly 300 private and public businesses, organizations, and agencies
- Serves Delaware, New Jersey, and Pennsylvania
- Agents, brokers, importers/exporters, attorneys, ports/terminals, tugs, expediters, insurance

Two primary roles

- Public policy/advocacy
- Operations

Member-focused programs and services

- Publications/communications
- Training
- Committees/workgroups



MARITIME EXCHANGE OPERATIONS



24/7/365 Ops Desk

Coordinates communications

Relays instructions/alerts

Manages ship database

Help desk for Maritime On-Line



MARITIME EXCHANGE GOV AFFAIRS

Legislative

- SAFE Port/Maritime
 Transportation Security
 ACT/CFATS Acts
- Funding/Appropriations
- Water ResourcesDevelopment
- PORTS Funding
- Workplace Safety
- Commerce/Tariffs

Regulatory

- Coast Guard
- Customs (CBP)
- Corps of Engineers
- Transportation Security Admin.
- Fed. Emergency
 Management Agency
- Dept. of Agriculture
- EPA



DELAWARE RIVER PORTS: THE ISSUES

Assets

Efficient terminal operators

Well-trained dockside labor force

Significant infrastructure investment

Excellent working relationships with federal agencies

Outstanding comms & collaborative spirit

Trade policies

Intra-port competition

Lack of federal resources

Outdated regulations

Challenges

MARITIME EXCHANGE



COLLABORATING AT DELAWARE RIVER PORTS

- Maritime Exchange
- Area Maritime Security Committee
- Area Committee



- Mariners' Advisory Committee
- Ship Philadelphia First



PORT GOVERNANCE

Multiple federal agencies

270+ municipalities

16 members of Congress

11 counties

3 states



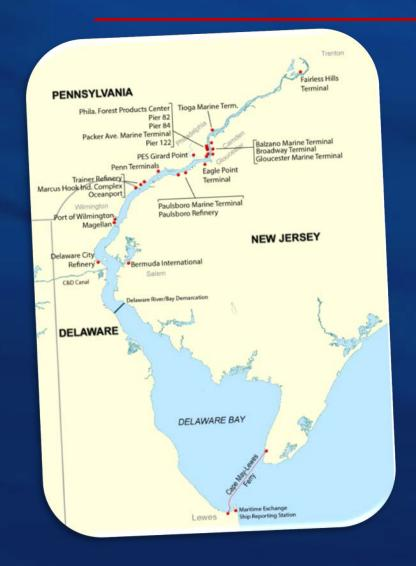
DELAWARE RIVER PORTS ECONOMIC IMPACT

- \$53 billion contribution to regional economy
- > \$7.8 billion in wages and salaries
- \$781 million in state and local taxes
- 135,000 direct, indirect, and induced jobs





DELAWARE RIVER BY THE NUMBERS



35 Active Cargo Facilities

- 21 General Cargo
- 14 Petroleum/Chemical Terminals

3 Public Port Authorities

- PhilaPort
- South Jersey Port Corp
- Diamond State Port Corporation

16 Federal Anchorages

- Big Stone Beach
- Breakwater
- Deep Draft: Marcus Hook and Mantua Creek

MARITIME EXCHANGE



JUNE 2019 YTD DELAWARE RIVER PORTS

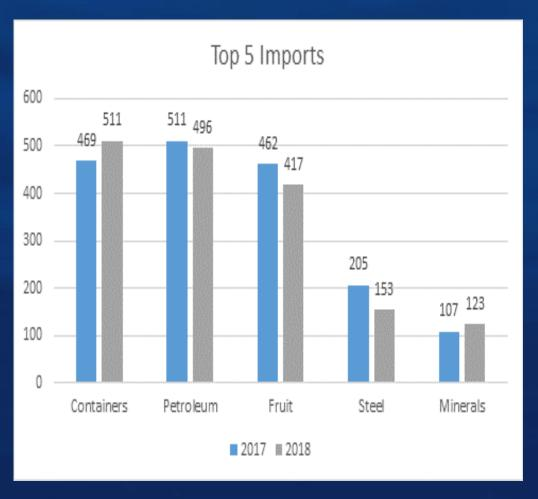
TEUs	\$Value
191,434	5,590,433,884
109,862	609,027,978
92,629	2,981,520,928
28,248	132,227,212
3,182	98,365,460
1,232	33,757,581
692	2,883,168
427,278	9,448,216,211
	191,434 109,862 92,629 28,248 3,182 1,232 692

Source: PIERS (The Port Import/Export Reporting Service)



TOP FIVE DELAWARE RIVER IMPORTS

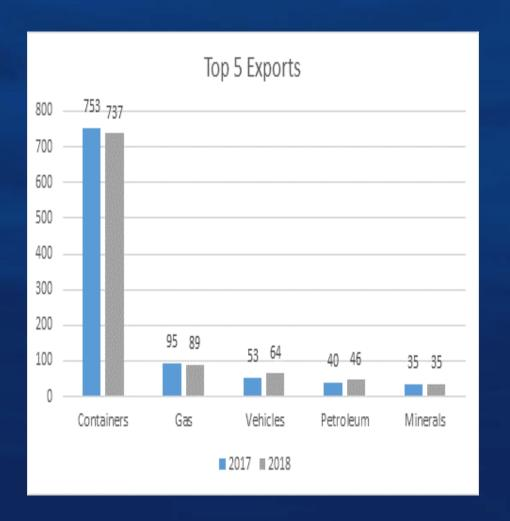
By vessel calls





TOP FIVE DELAWARE RIVER EXPORTS

By vessel calls





MARITIME ON-LINE: SECURITY + COMMERCE

Developed as a web-based system to meet varying user platforms and technological capabilities

System security is determined by the port community and maintains confidentiality of proprietary data

Originally designed to facilitate commerce — now used by federal government agencies, law enforcement, and responders to assist in security and safety missions

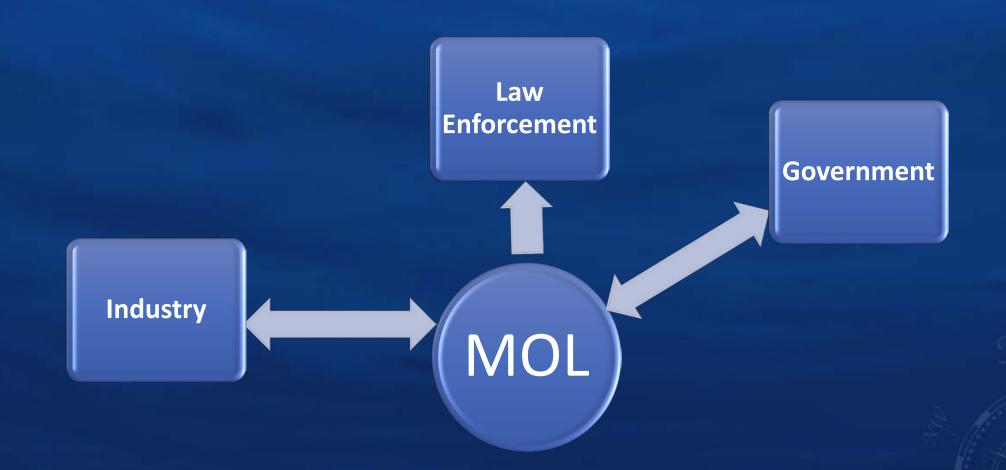


COMPONENTS OF MOL

Automatic Identification System TRACS Ship Reporting NOA/D



MOL CONSTITUENTS



MARITIME EXCHANGE



SECURITY CONSIDERATIONS

- Maritime domain awareness
- Communications
- Information sharing
- Stakeholder acceptance
- Access control/TWIC

- Waterside access
- Drones
- Waterway monitoring
- Intrusion detection
- > Federal systems
- Cybersecurity





Dennis Rochford
President
Maritime Exchange for the
Delaware River and Bay

Dennis Rochford @maritimedelriy.com 215-925-2615

