

PortStar: Seaport Security Training



Port Security Seminar & Exhibition Houston, TX July 22, 2009

Learning Systems Institute Florida State University

Fred Wilder fwilder@lsi.fsu.edu

Judd Butler jbutler@lsi.fsu.edu

Task



Design and develop a comprehensive seaport security curriculum that meets regulatory requirements... while recognizing seaports' central purpose of commerce.

Stakeholder Reviews



Industry Advisory Group

- Regulatory review of objectives
- Industry rating of objectives
- Expert review of all content
- Pilot testing
- MARAD/USCG & DHS course approvals

Industry Advisory Group





Pilot Testing



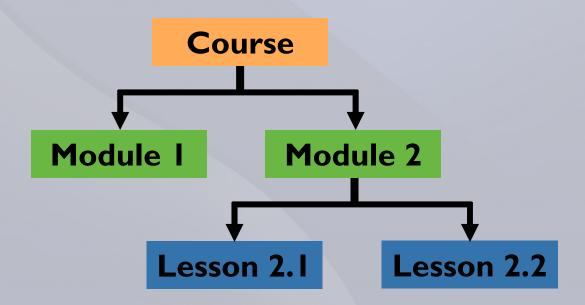
- Sites
 - Port Canaveral
 - Port of Charleston
- Iterations
 - Small Group
 - FEMA review
- Three rounds of revisions



PortStar Courses

Curriculum Structure





Curriculum Features



Granularity

- 20-40 minute lessons
- Self-contained
- Configurable training

Formats

- Instructor-led
- Web-based

Flexibility

Course = Audience



- Port Employees
- Security Officers
- Security Officer Supervisors
- Law Enforcement Officers
- Law Enforcement Supervisors
- First Responders
- Facility Security Officers
- Port and Facility Management

Regulations



	MARAD	33 CFR	FEMA	
Port Employees	MSA	33 CFR 105.215	AWR-I	
Security Officers	FPSSD	33 CFR 105.210	PER-2	
Security Officer Supervisors		MGT-3		
Law Enforcement Officers	FPSSD	33 CFR 105.210	PER-4	
Law Enforcement Supervisors			MGT-5	
First Responders	MSLEP		AWR-6	
Facility Security Officers	PFSO	33 CFR 105.205	05 MGT-7	
Port & Facility Management		33 CFR 105.200	MGT-8	

Professional Development



	Required for 33 CFR	Professional Development	Total Lessons		
Port Employees	9 *	15	25		
Security Officers	26	46	72		
Security Officer Supervisors		24	24		
Law Enforcement Officers	28	60	88		
Law Enforcement Supervisors		41	41		
First Responders		34	34		
Facility Security Officers	38	117	155		
Port & Facility Management	15	50	65		
* PortStar has a 1.5 hour lesson designed specifically for Maritime Security Awareness.					

ILT Components



PowerPoint presentations

Instructor's Guide

Handouts

Job Aids

Glossary

References

Pre-tests

Post-tests

Test keys

Participant Guide

Handouts

Job Aids

Glossary

References

WBT Components



- Pre-test
- Lessons
 - Content
 - Checkpoints
 - Handouts
 - Job Aids
 - Glossary
 - References
- Post-test

Planning



Seaport Security for Security Officers							
Priority	Lessons	Format	Strategy	Assess			
н	Lesson 11.1: Types of Crowds		□ Initial _	□ 1			
M L	Required 1 hr	│ □ WBT	□ PD _ □ Drill _	□ 2 □ 3			
	Lesson 11.2: Directing the Movement of People		☐ Initial ☐ PD ☐ Drill	□ 1 □ 2 □ 3			
H M L	Optional 30 min	□ WBT					
	Lesson 11.3: Protecting the Incident Scene	□ ILT □ WBT	☐ Initial ☐ PD ☐ Drill	□ 1 □ 2 □ 3			
H M L	Optional 30 min						
	Lesson 11.4: Crowd Control During Emergencies	□ ILT	□ Initial _	□ 1			
H M L	Optional 30 min	□ WBT	□ PD _ □ Drill _	□ 2 □ 3			

Assessment



You can't improve what you don't measure.

- Measure learners' reaction to training
 - End of course questions
- Measure learning
 - Pre-tests
 - Post-tests
- Measure on-the-job performance
 - Observable behavior
 - Measurable results

PortStar Courses Benefits



- Meets regulations
- Includes best practices
- High granularity brief lessons
- Two delivery formats ILT and WBT
- Assessments included
- Planning tools included
- Centralized updates and notifications



PortStar Access

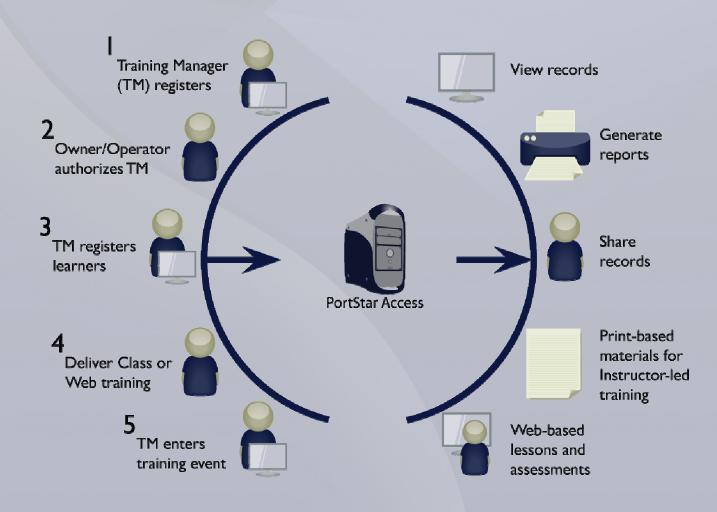
PortStar Access



- Information management system
- Transition in technology
 - Print-based records to...
 - Desktop software to...
 - Networked computers
- Track all training in one place
- Generate reports

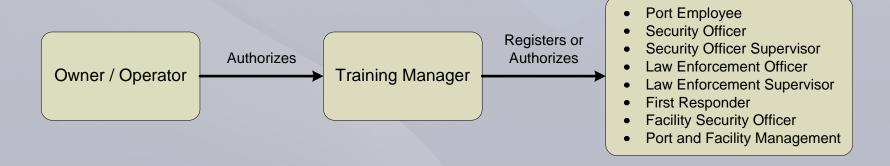
Information Management





Authorization





Data



Personnel

Training manager data
Student data
Unique Identifier
Job role
USCG Sector
Port name
Facility name

Events

Lesson/Course

Drill

Exercise

Date

Location

Trainer/Leader

Lessons Learned

Any data entered can be reported...

Data Safety and Security



- Login and password tied to unique ID
- Roles > permissions and access
- Multi-tiered data security
 - Managed firewall
 - SSL certificate
 - Traffic monitoring for intrusion detection
 - Anti-virus protection
- Storage space
 - "40 file cabinets and a mule"

PortStar Access Benefits



- Maintain training records in one place
 - for PortStar Courses
 - for custom courses
 - for drills and exercises
- Create custom reports
- Streamline Coast Guard inspections
- Confidence that data is secure and accessible
- Transfers = portability
- Knowledge resides in the system

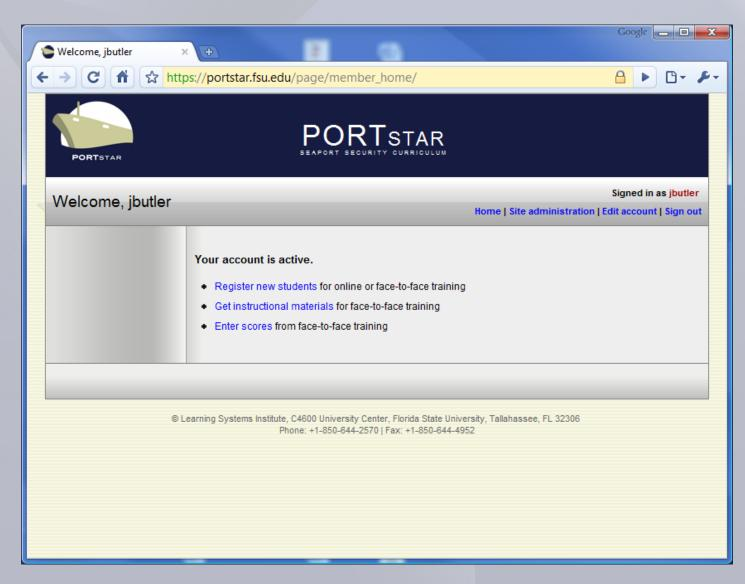
Get started



- 1. Decide to participate
- 2. Choose a Training Manager
- 3. TM registers
- 4. Owner/Operator authorizes TM
- 5. Deliver training or trainees take WBT
- 6. Request support if needed
- 7. Invest in quality by giving feedback

TM Tasks





© 2008-2009, The Florida State University Learning Systems Institute. All rights reserved.

Download ILT materials





© 2008-2009, The Florida State University Learning Systems Institute. All rights reserved.

portstar.fsu.edu

